

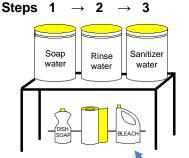
Environmental Management Department

Protecting Public Health and the Environment

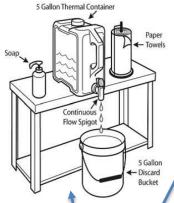
Multi-Event Vendor and Temporary Food Facility Visual Checklist

This visual checklist is designed to assist you in reviewing the condition of your booth prior to or between inspections by this department. The photos below represent the major areas evaluated during a routine inspection; however, it may not include all items that are evaluated during an inspection. Please call (916) 875-8440 if you have any questions.

Can locate warewashing outside booth if there is overhead protection (ex: lids or canopy)



At least 1 hand washing station **INSIDE** the booth



Booth is free from pests Raw Beef Raw Chicken Ready to Eat Food

Separate raw meats in own coolers as well as ready to eat foods. Also surround foods with ice on top, bottom, and sides.

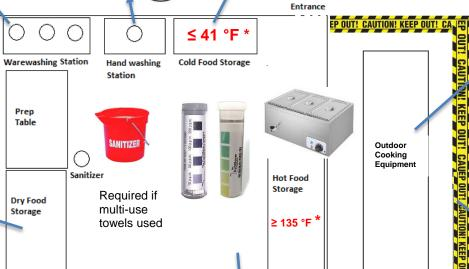
- Cold food held at 45 °F must be discarded at end of day
- Hot food held at 135 °F and above must be discarded at end of day



Personal items stored away from food and food equipment (ex: Inside tote)



Food and food equipment kept off the floor



Outdoor cooking equipment needs overhead protection that can be a fire retardant canopy, dome lids, or corrugated metal sheet. Not required for fryers and open flame BBQs.

Prevent customer access to outdoor cooking equipment



Booth is **FULLY ENCLOSED** with overhead protection



Service Counter

Sampling?

Serve to customers directly, do not allow self-serve unless fully pre-packaged and covered. Cold or hot hold samples until food is ready to be served if not shelf stable. Provide a hand washing sink when prepping/handling samples at event.



Booth flooring (ex: tarp) on dirt or grass



Thermometer must read between 0 °F to 220 °F Recommendations:

EP OUT! CAUTION! KEEP OUT! CAU

- A) Extra warmers/reheating equipment (ex: generator fuel or chafing fuel)
- B) Extra ice for hot days
- C) Extra utensils for food preparation/service
- D) Extra water
- E) Do not overfill your hot/cold holding containers above the fill

Temporary Food Facility (TFF) Operator's Packet

COMMUNITY EVENT ORGANIZER MUST DISTRIBUTE ONE PACKET TO EACH TFF (FOOD BOOTH) OPERATOR FOR COMPLETION. ORGANIZER MUST SUBMIT REQUIRED PAPERWORK AT LEAST TWO WEEKS PRIOR TO THE EVENT TO AVOID LATE FEES.

TFF Operator Checklist:

- ☑ Complete Temporary Food Facility Information Sheet, and return it to your Event Organizer at least two weeks prior to the event.
- ☑ Complete TFF Menu Sheet, and return it to your Event Organizer at least <u>two weeks</u> prior to the event.
- Read and comply with the attached Temporary Food Facility Operating Requirements.
- ☑ Complete the attached Self-Inspection Checklist prior to selling food, and maintain it in your booth during your event.

Note: For TFF operators who participate in several community events a year, annual permits (Multi-Event permit) are available. For more information, please call (916) 875-8440 to request an application packet.

TEMPORARY FOOD FACILITY (TFF) INFORMATION SHEET

Name of Event			
Location of Event Date(s) of Event			
Name of Food Booth (TFF)			
TFF Person in Charge (PIC) Phone 2nd Phone			
Contact Phone for day of event			
Event Organizer Phone			
Approximate number of meals to be served Number of workers			
If event is longer than one day: • Where will utensils be washed? (example: restaurant, church, on-site)			
Where will the extra food be stored at the end of the day?			
IMPORTANT NOTES			
 Contact your local fire jurisdiction regarding applicable fire code requirements for use of cooking equipment. A list of phone numbers has been provided on page 17 of this packet. 			
Complete the "TFF Self-Inspection Checklist" before beginning to operate and keep it available for inspector review. (See pages 4-5 of packet)			
Complete the following questions:			
What is the final cooking temperature for chicken?			
2. Do you need to set up a hand-wash station in your booth?			
3. What do you need to bring to set up a hand-wash station?			
4. Do you need to set up a warewash station? What do you need to bring to set up a ware-wash station?			
5. At what temperature should cold foods be kept?			
6. At what temperature should hot foods be kept?			
7. Is it ok to make food at home prior to the event for serving from your food booth?			
8. Do you have a Cottage Food registration or permit?			
Initial I have received a copy of the "Temporary Food Facility Operating Requirements" including the Self- Inspection Checklist, and agree to follow these requirements.			
I have included a site plan that indicates the proposed layout of equipment, food preparation tables, food storage, warewashing, and handwashing in my TFF.			
I have attached a completed TFF menu sheet.			
I have read and understand the No Bare Hand Contact with Ready-to-Eat Foods policy.			
Signature Date			
Title/Position			

TFF MENU SHEET

List all food and beverage items (e.g., tacos, tortillas, shredded chicken, salsa, lemonade, etc.). Note: Food items will be reviewed and must be approved prior to event.	If food is prepared off site, give the location name, address, & phone number of food prep site. Foods may not be stored or prepared at home, except approved cottage food products from registered or permitted CFO's.	How will food be prepared (e.g., BBQ, deep-fry, grill, etc.)?	What type of insulated container will be used to transport potentially hazardous foods to keep them above 135°F or below 41°F?	Type of food holding units in booth (e.g., ice chest, freezer, chafing dishes, crock pot, etc.). Note: Use of BBQ grill to hold food is strictly prohibited.	How will the food be handled and dispensed? (tongs, ladle, etc.)
1.					
2.					
3.					
4.					
_					
5.					
OFFICIAL USE ONLY					

COUNTY OF SACRAMENTO ENVIRONMENTAL MANAGEMENT DEPARTMENT ENVIRONMENTAL HEALTH DIVISION

10590 Armstrong Ave, Ste B, Mather, CA 95655 PHONE (916) 875-8440 FAX: (916) 875-8513

TEMPORARY FOOD FACILITY (TFF) SELF-INSPECTION CHECKLIST (TO BE COMPLETED WHEN SETTING UP ON THE DAY OF THE EVENT)

			CHECK LIST REQUIREMENTS	COMI YES	PLIES NO	REMARKS
1.	W	WALLS/CEILING				
	Со	Constructed of wood, canvas, plastic or similar material.				
2.	FL	FLOOR MATERIALS				
			mooth and cleanable (No rice hull, shavings, sawdust, r gravel allowed.)			
3.	BU	JSINE	ESS IDENTIFIER (SIGNS)			
	A.	Tob	pe posted on or adjacent to booth.			
	B.	To i	nclude name of facility, city, state and zip code.			
4.	FL	Y CO	NTROL (FOOD PREPARATION FACILITY ONLY)			
	A.		doors and openings fly proof – closable or screened.			
	B.		ass out window used, maximum 216 square inch opening closable with tight fitting closure.			
5.	FO	OD S	STORAGE			
	All	foods	s stored at least 6 inches off floor.			
6.	FO	OD F	PROTECTION			
	Α.		played foods covered or protected with a sneeze guard, diments in approved containers.			
	B.	Equ etc.	ipment in good repair - free of corrosion, cracks, chips,			
	C. Food storage/dispensing methods approved-i.e food compartments or enclosed booth.					
7.	FO	OOD CONTACT SURFACES				
	A.	Non-toxic, smooth, easily cleanable, non-absorbent.				
	B.	S. Sanitizer bucket for wiping cloths available				
8.	HA	HANDWASHING/WAREWASHING FACILITIES				
	A.	A. Handwashing <u>within the facility</u> : minimum 5-gallon insulated water container with <i>hands free</i> valve, waste water catch basin, pump soap/paper towels.				
	B. Warewashing within the facility – minimum three 5 gallon containers for cleaning.					
		(1)	Wash with clean, soapy warm water.			
		(2)	Rinse with warm water			
		(3)	Sanitize at proper concentration.			
		(4)	Provide sanitizer test strips.			
		(5)	For TFF events lasting longer than 3 days, additional requirements may be required. Contact EHD regarding these requirements.			
9.	ΕN	EMPLOYEE HYGIENE				
	A.	Em	ployees in good health.			
	B.	B. Clean hands and clothing. Hair restrained				
	C. Smoking prohibited in facility.					

				PLIES		
	CHECK LIST REQUIREMENTS			NO	REMARKS	
10.	FO	OOD TEMPERATURE CONTROL				
	A.	Hot foods held at 135° F or above.				
	B.	Cold foods held at 41° F or below.				
	C.	Adequate amount of equipment provided to hold 'hot' and 'cold' foods.				
	D.	Thermometer provided for perishable food refrigerators.				
	E.	Metal probe thermometer for checking temperature of foods.				
11.	ICI	E AND ICE CONTAINERS				
	A.	Ice kept clean and free of contamination.				
	B.	Water proof container used; kept covered.				
	C.	Ice used for refrigeration not used for consumption.				
12.	FO	OODS PREPARED AT OTHER FACILITIES				
	A.	Facility approved by EHD.				
	B.	No foods may be prepared or brought from home unless CFO.				
13.	TR	ANSPORTATION OF PREPARED FOODS				
	A.	Containers dustproof, protected from potential contaminants.				
	B.	Containers keep hot foods 135° F or above.				
	C.	Containers keep cold foods 41° F or below.				
14.	LIC	LIQUID WASTE				
	Waste water from sinks & other equipment drained to sewer, or other method approved by EHD.					
15.	TY	TYPE WATER SUPPLY				
	A.	A. Potable water supply.				
16.	TO	PILET AND HANDWASHING FACILITIES				
	A.	Provided with warm-(where available) & cold running water, pump soap, paper towels & toilet paper.				
	B.	Facilities located within 200 feet (one toilet per 15 employees.).				
17.		FUSE STORAGE AND REMOVAL				
		Garbage cans or refuse bins provided.				
	B.	Adequate refuse removal.				
18.	MISCELLANEOUS					
	No live animals permitted in or within 20 feet of TFF.					
19.	OPEN AIR BARBECUE					
	A.	Adjacent to approved TFF.				
	C.	Separated from public access by rope or other approved methods to prevent contamination and injury to the public				
	D.	Protected from dust and debris				
	E.	Barbecue not used as hot holding unit for cooked foods.				
	F.	No other foods prepared outdoors, except food barbecued on BBQ. (i.e. No flat grill or pots on barbecue)				

Inspection conducted by:	Date:
inspection conducted by.	Date.

→ IMPORTANT ←

Inspection	Be ready for inspection by the scheduled set up time:
lce*	If you are using ice for cold holding, have coolers filled with enough ice to keep cold foods at 41° or below.
Thermometer*	Have probe thermometer (0-220°F) readily available
Hot holding*	Have hot holding units set up – hold hot food at or above 135°F
Handwash* station	 Have handwash station ready An insulated 5-gallon container of warm water with spigot that allows hands to be free for washing Pump soap Paper towels Waste water bucket
Warewash* station	Have warewash station set up with warm water and soap in one bucket, warm water for rinse in second bucket and warm water and bleach in the third bucket
Wastewater	Dump the wastewater at
Screening/Food Compartments*	Screening for TFF booth is required if conducting food preparation. Food compartments may be allowed in lieu of screening for dispensing, portioning and assembling of food. Food inside TFF booth must be protected at all times.
Reinspection	All reinspections will be charged a fee and may be collected by the organizer the same day.

^{*}Subject to reinspection and/or closure if not available at time of inspection

TEMPORARY FOOD FACILITY (TFF) OPERATING REQUIREMENTS

Please Note: These requirements have been established to be consistent with state and local health code requirements and are intended to assist you in providing safe and wholesome food to the public and preventing foodborne illnesses.

All food vendors, TFF operators, employees, and volunteers MUST comply with the following requirements during preparation and during all hours of operation. All TFF's are subject to inspection by the Environmental Management Department (EMD). Failure to comply with these operating requirements may result in TFF closure until violations are corrected.

1. BOOTH/TENT REQUIREMENTS

Per California Retail Food Code (CRFC):

- (a) The TFF booth shall be equipped with overhead protection for all food preparation, food storage, and warewash areas. Overhead protection shall be made of wood, canvas, or other materials that protect the facility from precipitation, dust, bird and insect droppings, and other contaminants.
- (b) TFF booths that handle nonprepackaged food shall also protect food from contamination in one of the following ways:
 - (1) Enclosure of the food booth with 16 mesh per square inch screens.
 - (2) Limiting display and handling of nonprepackaged food in food compartments (see below for Food Compartment definition).
 - (3) Other alternative means of protection must be approved by EMD.

Food Compartments in lieu of a fully-enclosed booth are allowed for limited food preparation activities which include holding, portioning and dispensing of foods. No slicing or chopping of food allowed unless booth is fully enclosed.

CRFC defines Food Compartment as:

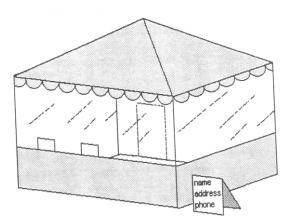
<u>Food Compartment</u> means an enclosed space including, but not limited to, an air pot, blender, bulk dispensing system, covered chafing dish, and covered ice bin, with all of the following characteristics:

- (a) The space is defined by a physical barrier from the outside environment that completely encloses all food, food-contact surfaces, and the handling of nonprepackaged food.
- (b) All access openings are equipped with tight-fitting closures, or one or more alternative barriers that effectively protect the food from contamination, facilitate safe food handling, while minimizing exposure to the environment.
- (c) It is constructed from materials that are nontoxic, smooth, easily cleanable, and durable and is constructed to facilitate the cleaning of the interior and exterior of the compartment.

<u>Food Booth Structure</u> - The TFF booth shall be designed to protect the food and beverages from contamination. The booth must be entirely enclosed with four complete sides, a top, and a cleanable floor or in food compartments as noted in (b) (2) and (3) above. Construction materials such as plywood, canvas, plastic, and fine-mesh fly screening (at least 16 mesh/sq. inch) may be used. Rental booths constructed, as noted below, may be used when approved by EMD.

- ➤ A floor is required for a booth operating on grass or dirt. The floor must be plywood, tarp or other materials approved by EMD. (Pavement is acceptable).
- ➤ Ceiling shall be smooth, durable, and readily cleanable. Screening shall only be acceptable as a ceiling material above cooking equipment when necessary for ventilation purposes.
- > Doors and food service openings shall be equipped with tight-fitting closures to minimize the entrance of insects.

- ➤ The use of more than two pieces of ancillary equipment (coolers, refrigerators, etc.) may require a separate enclosure and/or permit.
- ➤ Food compartments must meet definition on page 6 to limit the exposure of food to contamination.



FOOD PROTECTION: Open food must be protected from contamination (examples: dust, flies) with adequate barriers such as fully-enclosed booth or food compartments, or TFF may be subject to closure.

Location of Equipment

Equipment allowed outside fully-enclosed booth:

- Open flame BBQ grill
- Deep fryer
- Covered pot on top of open flame burner

Equipment allowed outside fully-enclosed booth under overhead protection:

- ➤ Flat grill
- > Wok

No hot holding of foods is allowed on equipment outside the enclosed booth.

Additional Requirements:

- Food operations that have adjoining BBQ facilities and cooking equipment set up outside the enclosed booth should have a pass-through window to allow for foods to be brought inside the booth.
- One ice chest for each kind of meat/food item approved to cook outside is allowed outside booth next to the cooking equipment. All other ice chests with food items must be stored inside the booth.
- All approved equipment outside of the booth must be sectioned off from the public by using ropes or other approved methods (e.g. caution tape) to prevent contamination of the food and injury to the public.

Handwashing Station

A handwashing station is required if any non-prepackaged foods will be handled (including samples).

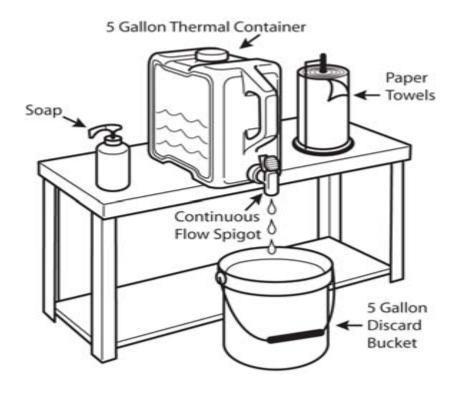
Where to set up:

The hand wash station should be placed inside the booth in an unobstructed area that is easy to access and use at all times.

How to set up:

- > 5 gallon insulated container of warm water (100-108°F)
- > Soap in a pump dispenser
- Paper towels
- > Catch basin for waste water
- Garbage bag or bin for waste paper towels

Community events lasting for more than 3 days require a handwashing sink with warm water in each TFF. Contact EMD with any questions regarding these requirements at (916) 875-8440.



IF THE TFF IS HANDLING OPEN FOOD AND LACKS A HANDWASHING STATION, THE TFF IS SUBJECT TO CLOSURE

Warewashing/Utensil Washing Station

A warewashing station is required If any open food is prepared and/or served using multi-service utensils (examples: knives, scoops, chafing dishes, tongs, ladles, cutting boards etc).

Where to set up:

The warewash station must be set up under overhead protection so that it is protected from physical contamination.

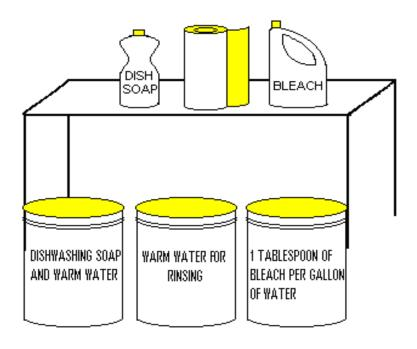
How to set up:

Provide three 5 gallon buckets:

- > 1st bucket: Fill with soap and water
- > 2nd bucket: Fill with clean water
- > 3rd bucket: Fill with sanitizer solution (100 ppm chlorine)

 How to make sanitizer solution: Add 1 tablespoon of bleach per gallon of water.

 (Quaternary ammonia at 200 ppm is also acceptable)
- ➤ Provide Test Strips: Test strips to measure sanitizer (chlorine or quaternary ammonia) concentration must be available. (A list of places where strips can be purchased is attached at the end of the packet).



IF THE TFF IS HANDLING OPEN FOOD AND USING MULTISERVICE UTENSILS

AND IS LACKING A WAREWASHING STATION, THE TFF MAY BE SUBJECT TO

CLOSURE

Identification of TFF:

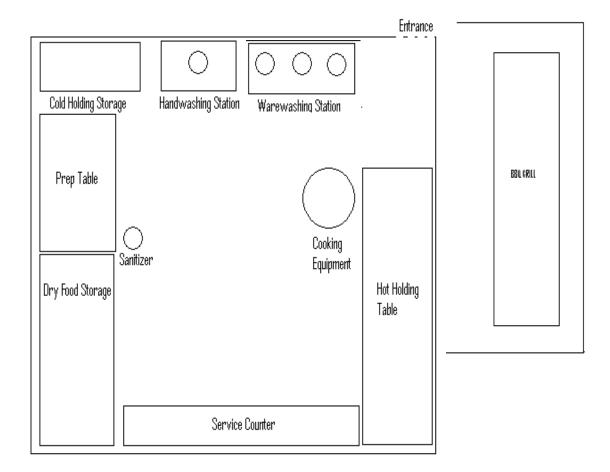
The TFF shall have a sign containing the following information:

- business name of the TFF 3" min letter height
- > city, state, ZIP code 1" min letter height
- name of the operator 1" min letter height

The information shall be legible and clearly visible to patrons and shall be of a color contrasting with the surface on which it is posted.

Site Plan

Example of site map for TFF booth that handles open food.



1. APPROVED FOOD SOURCE

- All the food items shall be obtained from approved sources and be kept free from adulteration and spoilage.
- Food prepared or stored at home is prohibited from use, except approved cottage food products.
- All water shall come from an approved source and must be potable (drinkable).
- Ice used for refrigeration of food shall not be used for consumption.

<u>IF THE TFF HAS FOOD FROM AN UNAPPROVED SOURCE, THE TFF IS SUBJECT TO CLOSURE</u>

2. FOOD TEMPERATURES

Adequate temperature control shall be provided for all potentially hazardous foods. Potentially Hazardous Foods (PHFs) (including, but not limited to, meat, dairy products, cooked vegetables, batter with eggs for food items such as funnel cakes etc.) must be kept either:

At or below 45°F*

or

> above 135°F

* PHFs maintained at a temperature of 41°F or below may be used the next day whereas food items held between 41°F- 45°F must be discarded at the end of the operating day.

Sufficient cold and hot holding equipment must be provided to keep the food items cold (at or below 45°F) or hot (at or above 135°F).

Holding of hot foods:

➤ Hot PHFs must be maintained at 135°F or above.

Examples of approved hot holding equipment:

Steam table, chafing dishes with sternos, cambro etc. **NOTE**: The above-mentioned equipment may not be used to reheat food items. Reheating must be done on a stove, grill, or microwave so food can reach 165°F.

> All food hot held during the day must be discarded at the end of the operating day.

Holding of cold foods:

- All Potentially Hazardous Foods (PHFs) shall be maintained at 45°F or below.
- Examples of approved cold holding equipment:

 Refrigerator, freezer, or ice chests with a sufficient amount of ice to surround the food.
- ➤ PHFs maintained at a temperature of 41°F or below may be used the next day whereas food items held between 41°F- 45°F must be discarded at the end of the operating day.

Final cooking temperatures:

The following foods must reach the indicated internal final cooking temperature for a minimum of 15 seconds:

Poultry or stuffed meats: 165°F

Ground Beef: 155°F

> Eggs: 145°F

Beef or Pork: 145°F

Reheating of PHFs:

Reheat all food items rapidly to 165°F on an open flame burner, stove, oven or microwave and not on the steam table.

Cooling:

Cooling hot foods is not allowed in TFF's unless approved by EMD before the event. For more information contact EMD.

Probe Thermometer:

Provide a metal probe thermometer that reads 0°F- 220°F to check holding and final cooking temperatures.



<u>IF THE TFF LACKS SUFFICIENT EQUIPMENT FOR PROPER TEMPERATURE CONTROL, IT</u> MAY BE SUBJECT TO CLOSURE.

3. FOOD HANDLING

Where to prepare food

- ➤ All food preparation shall take place within a fully-enclosed food booth unless a different preparation site has been approved by EMD (examples: restaurant, delicatessen, church, or school kitchen).
- Mobile food facilities (food carts) must prepare food in a food compartment or be in a fully-enclosed TFF.
- Food preparation surfaces must be smooth, easily cleanable, and non-absorbent.

Food Preparation

Keep all food items covered and conduct open food handling/preparation inside the TFF. Safe food handling techniques must be used at all times. Whenever practical, food handlers shall use tongs, serving utensils, disposable plastic gloves, or single use tissue paper when handling food.

To prevent cross contamination of foods, employees/workers should be assigned different tasks such as: handling money, preparing ready to eat foods, or preparing raw meats.

Utensil/Equipment Washing:

- > All utensils must be washed, rinsed, and sanitized using the three bucket system.
- > All food contact surfaces (cutting boards, tongs, knives, etc.) must be washed, rinsed, and sanitized at least once every 4 hours.

Wiping towels:

- Wiping towels used to clean food spills shall not be used for any other purpose.
- Wiping towels used for cleaning food spills must be held in sanitizing solution (100ppm chlorine or 200 ppm quaternary ammonium solution). NOTE: the sanitizer solution for utensil washing may not be used for storing wiping towels.

Food transportation:

PHFs must be protected from temperature abuse and contamination. Keep all food items covered and maintain proper food holding temperatures. Use insulated or warming containers to keep hot food items at or above 135°F. Use ice chests or refrigerated trucks to maintain cold food items at or below 41°F.

Food storage:

All food, beverage, utensils and equipment shall be stored, displayed and served so it is protected from contamination and shall be stored at least 6 inches off the floor. Unopened (factory-sealed) containers of non-potentially hazardous food may be stored outside or adjacent to the TFF.

When the TFF is not operating, food shall be stored using one of the following methods:

- Within a fully-enclosed TFF
- Within a permitted food facility or other facility approved by EHD.
- In lockable food storage compartments or containers meeting both of the following conditions:
 - The food is adequately protected at all times from contamination, exposure to the elements, entrance of rodents and other vermin, and temperature abuse.
 - The storage compartments or containers are approved to be used for food storage.

Bottled and canned beverages **shall not** be placed in ice water within a customer self-service area. These beverages can be placed in ice and handed out by a TFF employee.

Condiments:

Condiment containers shall be pump style, squeeze containers, or have self-closing covers or lids for food protection. Single service packets are recommended.

Insect Control:

Food should be protected from flies and insects as they carry and transmit bacteria that may cause a foodborne illness.

Sampling:

The following requirements apply to the sampling of unpackaged foods from a TFF: **NOTE**: Any sampling operations that involve onsite portioning or handling of unpackaged or opened foods requires handwash and warewash facilities as described earlier and may also be required to be fully-enclosed. Contact EMD for more information.

Customer Self-Service Sampling Operation Requirements:

- Sneeze guards are required to shield uncovered self-service sampling displays. The direct line between the customer's mouth and the food must be intercepted. NOTE: Sneeze guards are not required for sampling operations that sample food items which are dispensed from a shaker, or similarly enclosed device which prevents direct hand contact with the food.
- ➤ PHF samples must be kept at approved hot and cold holding temperatures throughout the duration of the sampling period. (hot foods at 135°F or above, cold foods at 45° F or below).
- Food displayed for customer self-service shall be individually portioned into single service wrappers or utensils. Use of communal service bowls is not approved (example: open bowl of pretzels or chips).
- There shall be constant supervision by a TFF employee of all food displayed for customer self-service. NOTE: TFF operators are responsible for preventing and discouraging "double-dipping" by consumers.

Employee-Distributed Sampling Operation Requirements:

As an alternative to customer self-service sampling, samples may be distributed individually by a TFF employee.

- > Samples must be individually portioned for distribution using single service wrappers or utensils. (example: toothpicks).
- > Samples must be given to each customer individually by a TFF employee.
- ➤ PHF samples may be kept at ambient temperatures for the purposes of serving ONLY. The time that food may be held at ambient temperatures must not exceed 4 hours.

4. PERSONAL HYGIENE REQUIREMENTS

Worker Health/Hygiene:

No sick employees may work in a TFF. All employees/workers who prepare and/or serve food must be in good health. Any person with symptoms of: abdominal cramps, nausea, fever, vomiting, diarrhea, jaundice, sneezing, coughing, or a person who has open sores or infected cuts on their hands, is not allowed to work in the TFF.

All employees/workers shall wear clean outer garments and must restrain hair.

Smoking is not allowed in the TFF or at cooking areas.

Handwashing

Poor personal hygiene is the leading cause of foodborne illness outbreaks at Community Events. Lack of proper handwashing can contaminate food.

All workers shall wash their hands prior to starting food preparation activities, after touching the face, handling money, using the restroom, smoking, removing garbage, and/or whenever switching between handling different types of food items, or at other times as necessary to prevent cross contamination.

Restrooms

At least one toilet and hand washing facility for every 15 employees shall be provided within 200 feet of each TFF.

5. Person in Charge

A person in charge (PIC) must always be present at all times. This person is responsible for all operations of the TFF and ensures all employees/workers are following correct food safety procedures.

6. Waste Disposal

Liquid waste - Liquid waste must be disposed of into an approved sewage system or holding tank and <u>must not be discharged onto the ground or a storm drain</u>. Any observed mixing of potable water and wastewater shall result in the immediate closure of the TFF.

Solid Waste - Garbage and refuse must be stored in leak-proof and fly-proof containers and serviced as needed. Plastic garbage bags are recommended in each TFF. All wastes at the end of the event or as necessary shall be disposed of in a proper manner (example: garbage dumpster or receptacles).

7. Animals

No Live animals, birds, or fowl are permitted in or within 20 feet of a TFF.

Local Fire Departments Phone Numbers

- Sacramento City Fire Department: (916) 433-1300
- Sacramento Metro Fire Department: (916) 566-4400
 - (Rio Linda, Fair Oaks, Florin, Fruitridge, Rancho Cordova, Citrus Heights, Carmichael, & Sloughhouse.)
- Cosumnes Fire Department: (916) 405-7100
 - o (Cosumnes Area, Elk Grove & Galt)
- City of Folsom Fire Department: (916) 984-2280
- City of West Sacramento: (916) 375-6474

LOCATIONS TO OBTAIN SANITIZER/pH TEST STRIPS

Auto-Chlor System **Bailevs** Cash & Carry 3000 Academy Way, Suite 100 PO Box 191 1101 Richards Blvd Sacramento, CA 95815 Lodi. NJ 07644 Sacramento, CA 95814 www.autochlorsystem.com (201) 343-8004 (916) 441-1618 (916) 920-0125 Catering Food Supply CMA Eco-Lab

8531 Thys Ct 9269 Survey Rd 370 Wabasha St Sacramento, CA 95831 Elk Grove, CA 95624 St Paul, MN 55102 (916) 917-5216 (916) 685-5435 www.ecolab.com

(800) 352-5326 or (651) 293-

1963

Restaurant Depot Same Day Distributing Sierra Chemical 1275 Vine St 5962 Buckingham Dr 788 Northport Dr

Sacramento, CA 95811 Huntington Beach, CA 92649 West Sacramento, CA 95691 www.restaurantdepot.com www.same-day.com www.sierrachemicalcompany.co

(800) 735-2261 <u>m</u>

(916) 371-5943

Smart Foodservice Warehouse 6985 65th St Sacramento, CA 95823 916-504-4234

(916) 492-2305

W:\Data\EH-PROGRAMS & PROJECTS\MFF AND TFF WORKING FOLDERS\TFFs\Updated TFF packet and forms\Word Docs\TFF OPERATOR PACKET DRAFT 05 07 19.docx